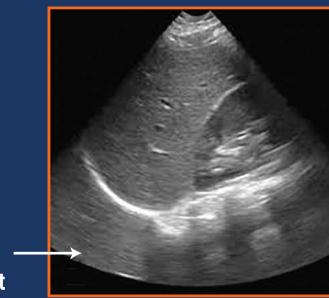
Pneumonia

Normal

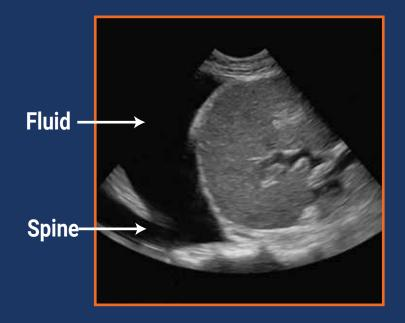


Mirror Artifact

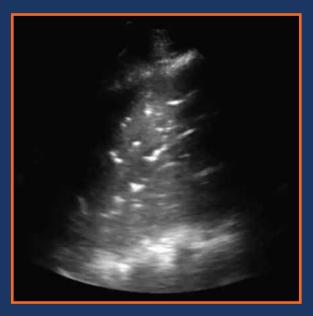
Air Bronchogram Note: Hyperechoic Alveoli



- Pleural Effusion - Spine Sign



Dynamic Air Bronchogram Note: On video, Echogenic air will move with respiration





Complex Loculated —— Effusion With or without septations

Exudative



The Point-of-Care Ultrasound (POCUS) Certification Academy[™] exists to provide physicians and advanced care providers the opportunity to collaborate in the shared mission of improving global health and setting the standards of excellence in POCUS.